# MINISTERIAL COMPENSATION REPORT

**MAY 2023** 

Prepared by the Center for Analytics, Research & Development, and Data





# CONTENTS

#### **Data Overview**

- Records by Region
- Records by Congregation Size

Total Benefits, Compensation, and Costs

#### **Compensation Areas**

- Salary
- Parsonages
- Rent Allowance
- Utility Allowance
- Social Security
- Annuity
- Insurance
- Other Costs
- Business Expense Allowances

Senior/Solo Pastor Costs Across Categories



**Data current as of 12/31/2021** 

Corresponds to Yearbook 2022

Focuses on 3 positions:

- Full-time Senior and Solo Pastors
- Full-time Associate/Assistant Pastors
- Full-time Interim Pastors

In total, covers 1,290 positions from 1,144 congregations

Records reflect annualized costs associated with *roles* rather than payments associated with any one individual



#### **Regions Represented**

Region	Total Count	Senior/Solo Pastor Count			
Great Lakes	371	315	315 28.8%		
Middle Atlantic	232	206	18.0%	20.2%	
New England	271	216	21.0%	20.9%	
Southern	76	63	5.9%	8.0%	
West Central	153	137	11.9%	13.9%	
Western	187	161	14.5%	13.0%	

<sup>\*</sup>Based on 2022 Statistical Profile (Data Collected in 2021)



#### **Congregation Sizes Represented**

Size	Total Count	Senior/Solo Pastor Count	Records Used in Analysis	UCC Average*
0-50	49	48	3.8%	5.5%
51-100	146	139	11.3%	13.8%
101-200	406	367	31.5%	21.4%
201-400	407	354	31.6%	29.7%
401-600	150	112	11.6%	15.9%
601-1000	91	60	7.1%	9.7%
1001+	40	18	3.1%	4.1%

<sup>\*</sup>Based on 2022 Statistical Profile (Data Collected in 2021)

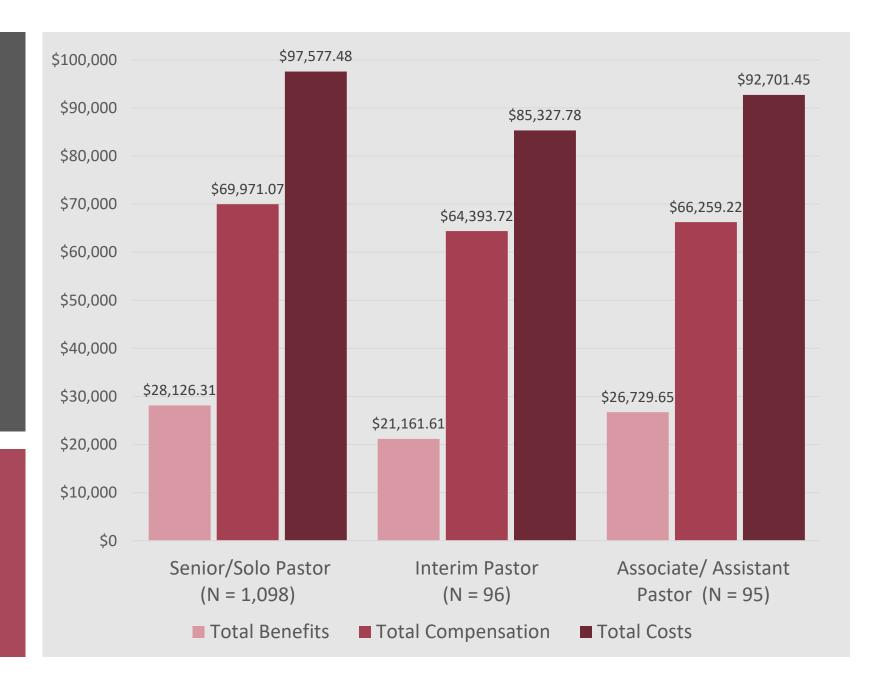


#### **Congregation Size by Region**

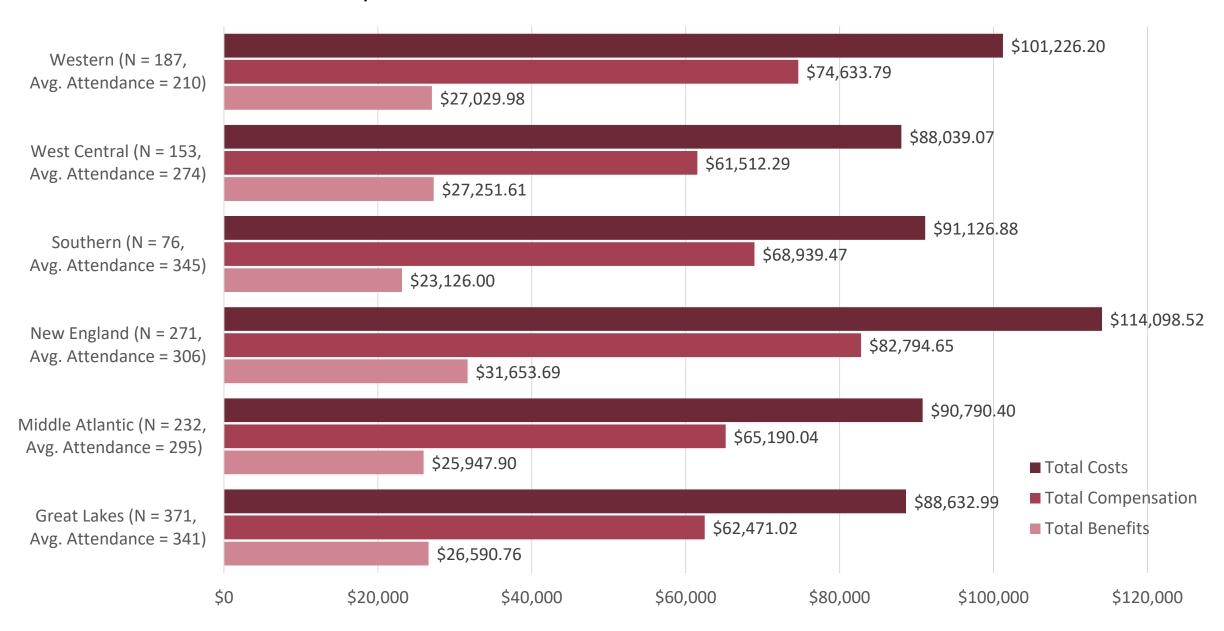
Size	<b>Great Lakes</b>	Middle Atlantic	New England	Southern	West Central	Western
0-50	1.3%	5.6%	1.5%	3.9%	3.3%	10.2%
51-100	7.8%	11.7%	8.9%	18.4%	11.8%	18.2%
101-200	29.1%	25.1%	32.5%	38.2%	32.7%	39.0%
201-400	34.2%	34.6%	35.1%	21.1%	33.3%	20.3%
401-600	16.4%	13.0%	11.1%	2.6%	9.8%	6.4%
601-1000	7.3%	7.8%	8.1%	6.6%	7.8%	3.7%
1001+	3.8%	2.2%	3.0%	9.2%	1.3%	2.1%

	<b>Great Lakes</b>	Middle Atlantic	New England	Southern	West Central	Western
Average Membership	340.6	295.3	306.1	344.9	273.9	210.1

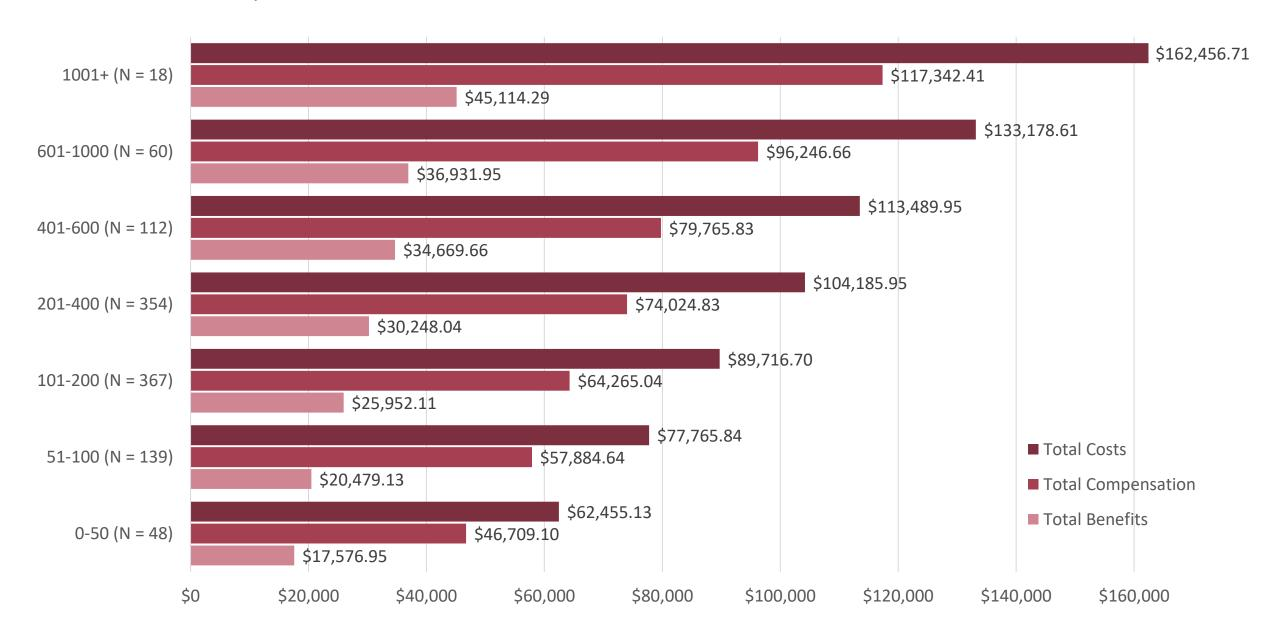
# AVERAGE BENEFITS, COMPENSATION, AND COSTS

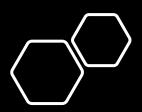


#### SENIOR/SOLO PASTOR TOTALS BY REGION



#### SENIOR/SOLO PASTOR TOTALS BY CONGREGATION SIZE

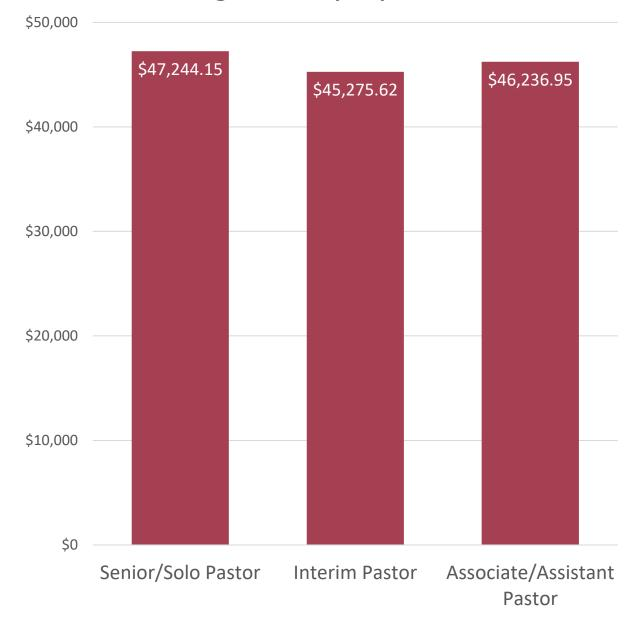




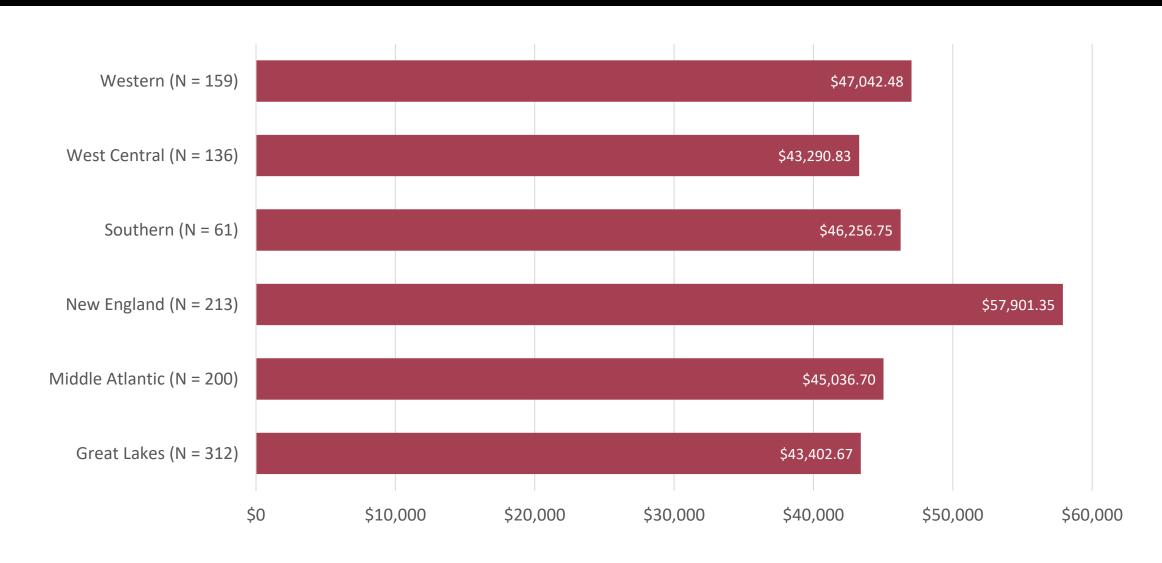
#### SALARY

- Salaries were reported for 1,266 pastors, including:
  - 1,081 Senior/Solo Pastors
  - 93 Interim Pastors
  - 92 Associate/Assistant Pastors

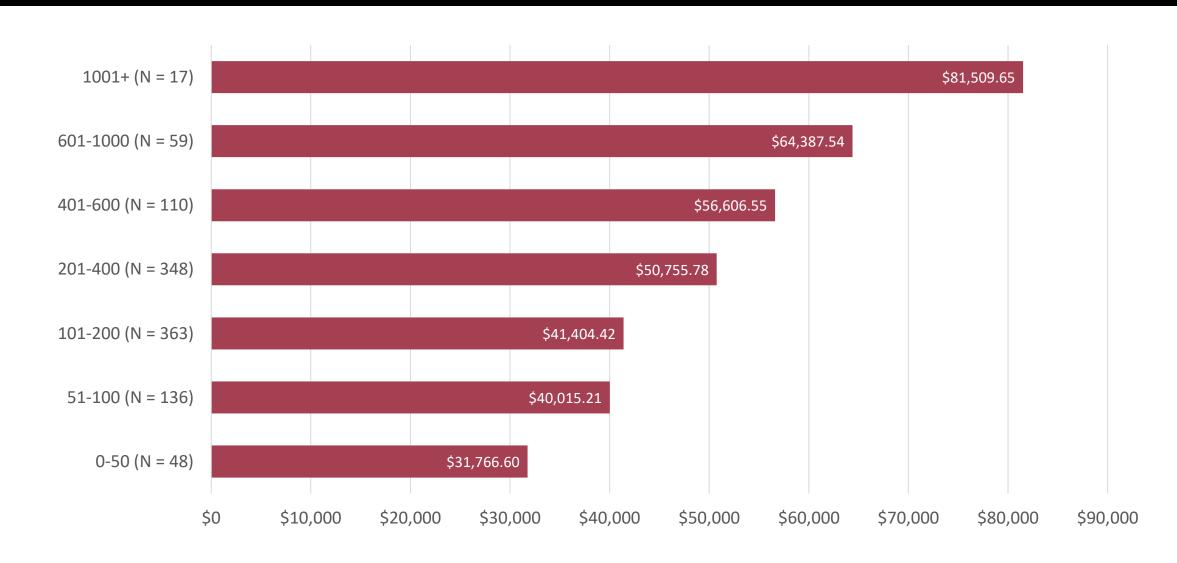
#### Average Salary by Position

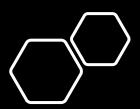


## SENIOR/SOLO PASTOR SALARY BY REGION



#### SENIOR/SOLO PASTOR SALARY BY CONGREGATION SIZE

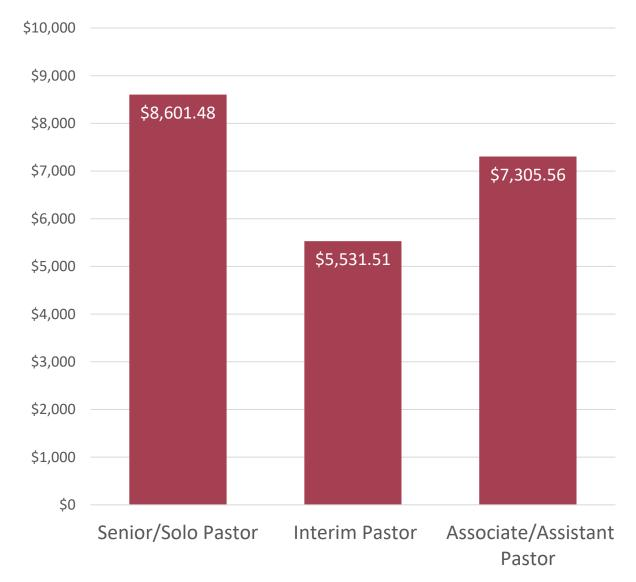




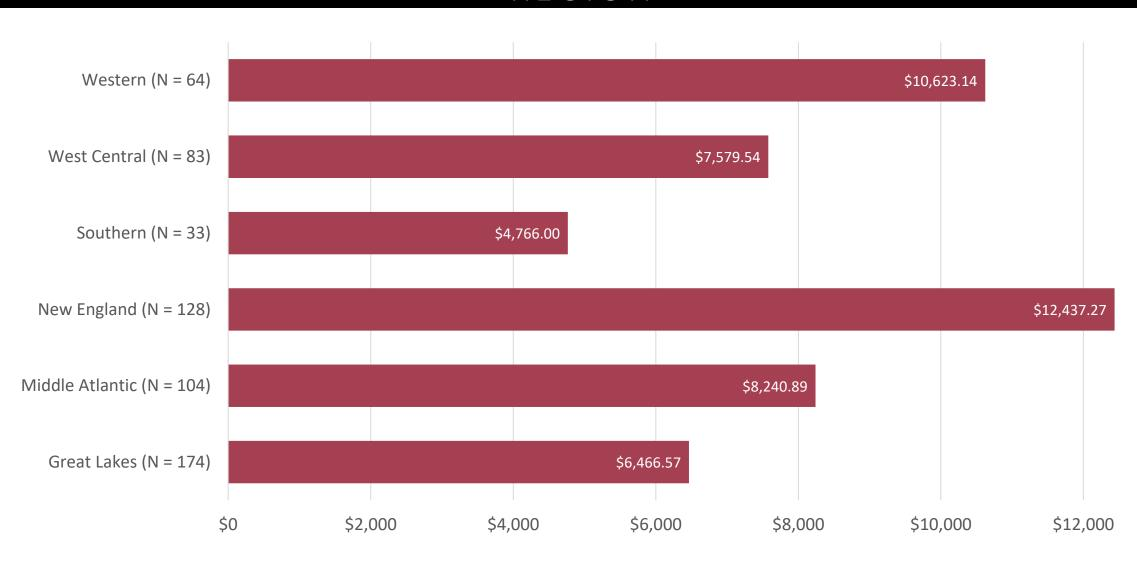
#### PARSONAGES

- Parsonage rental values were reported for 665 pastors, including:
  - 586 Senior/Solo Pastors
  - 47 Interim Pastors
  - 32 Associate/Assistant Pastors

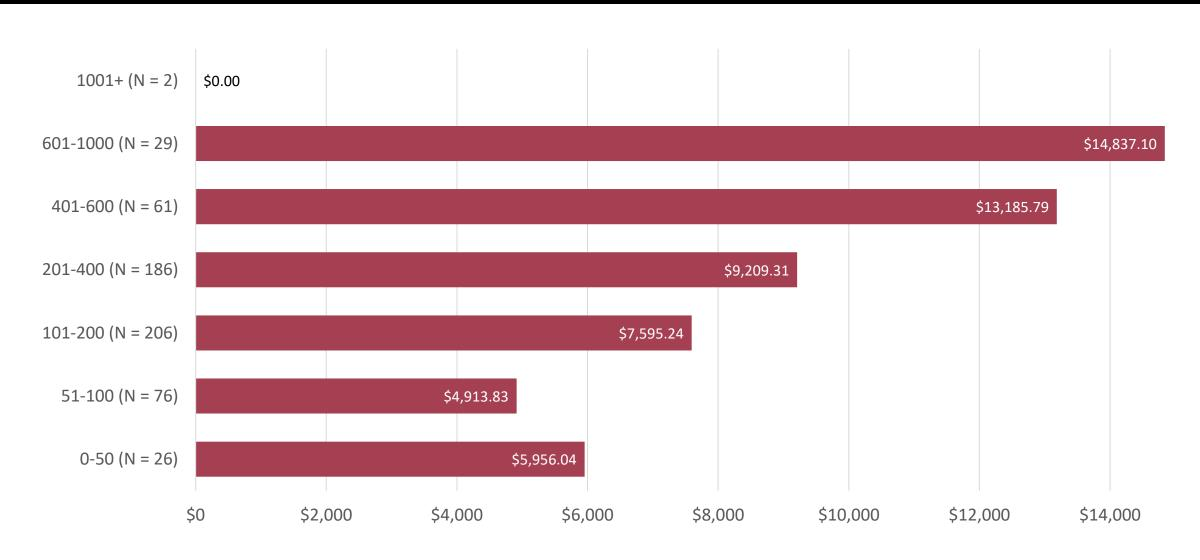
# Parsonage Rental Values by Position

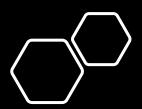


# SENIOR/SOLO PASTOR PARSONAGE RENTAL VALUES BY REGION



# SENIOR/SOLO PASTOR PARSONAGE RENTAL VALUES BY CONGREGATION SIZE

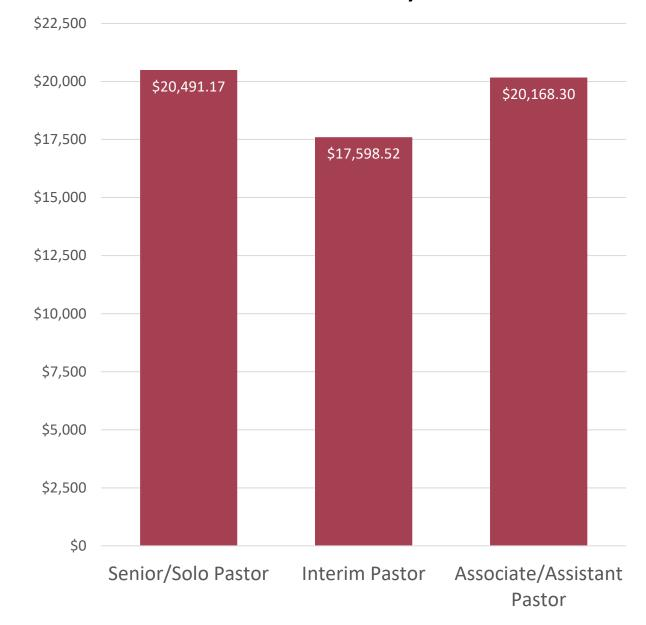




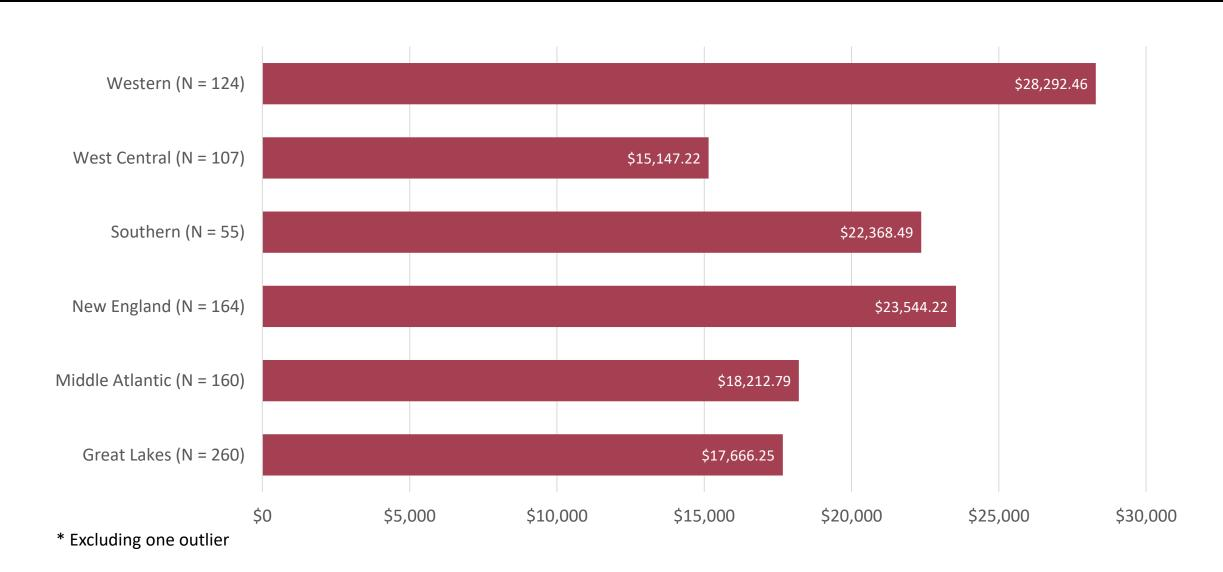
#### RENT ALLOWANCES

- Rent Allowances were reported for 1,031 pastors, including:
  - 871 Senior/Solo Pastors
  - 83 Interim Pastors
  - 77 Associate/Assistant Pastors

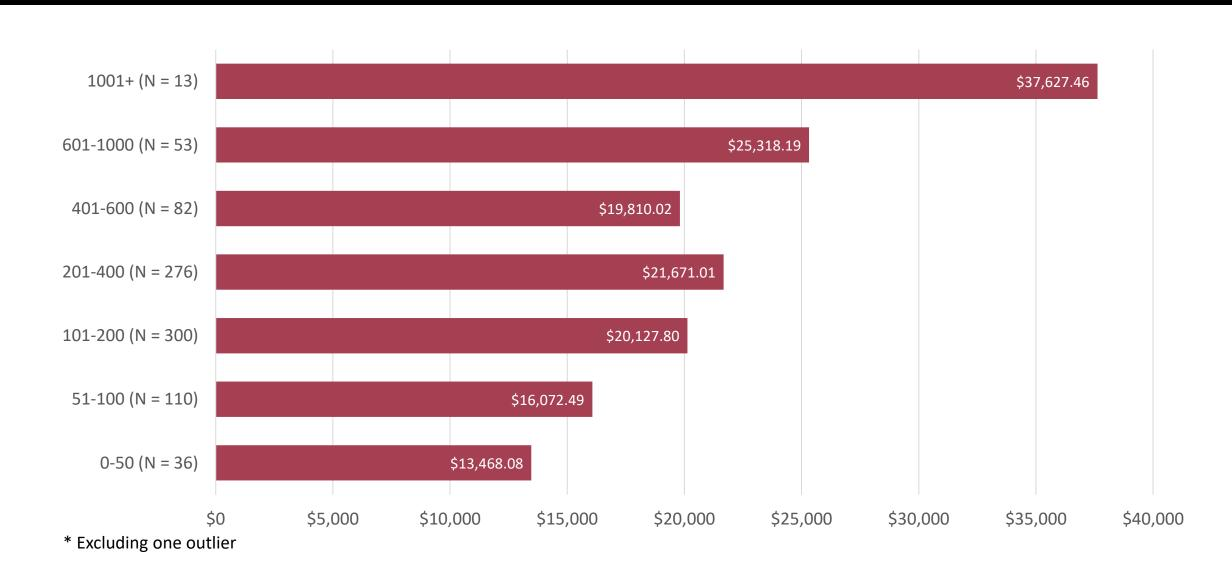
#### Rental Allowance by Position

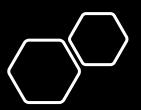


# SENIOR/SOLO PASTOR RENT ALLOWANCE BY REGION\*



## SENIOR/SOLO PASTOR RENT ALLOWANCE BY CONGREGATION SIZE\*

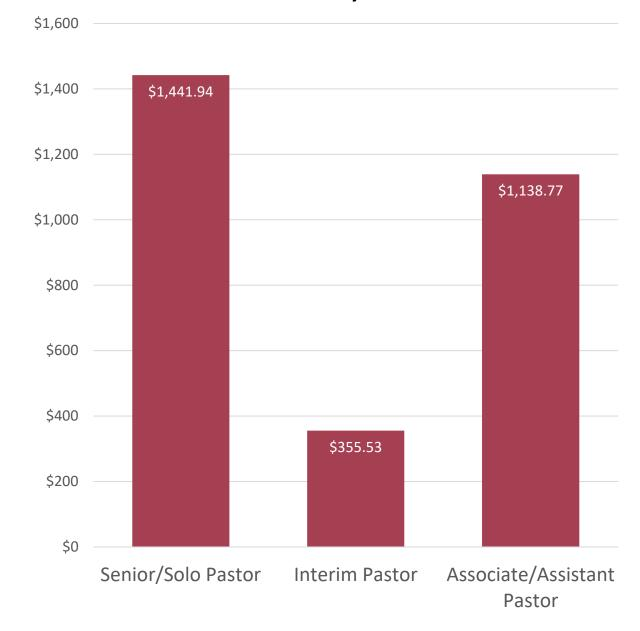




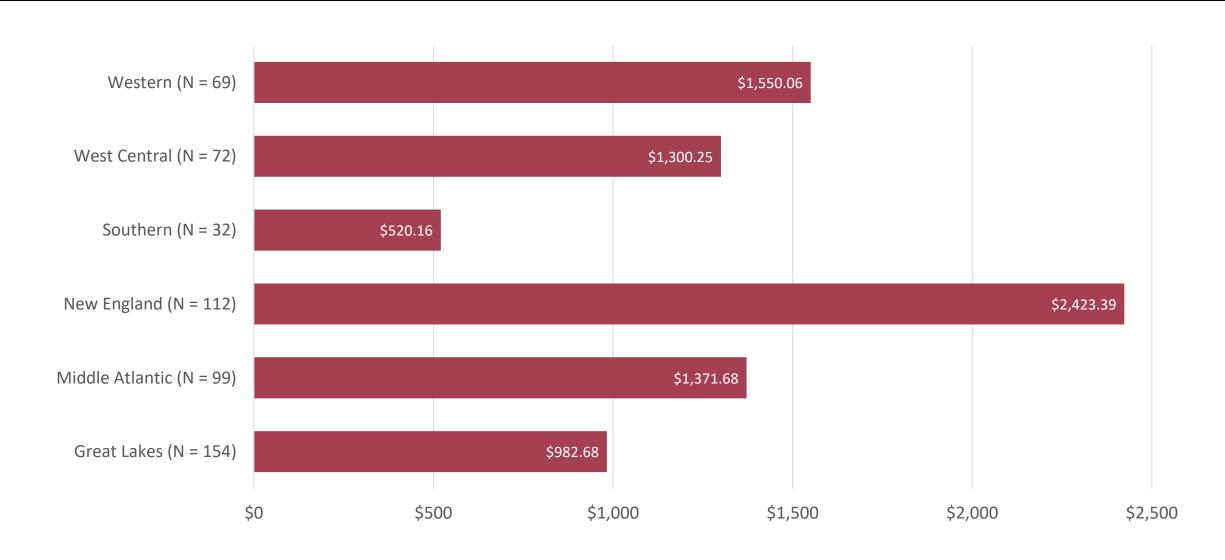
#### UTILITY ALLOWANCES

- Utility Allowances were reported for 613 pastors, including:
  - 538 Senior/Solo Pastors
  - 45 Interim Pastors
  - 30 Associate/Assistant Pastors

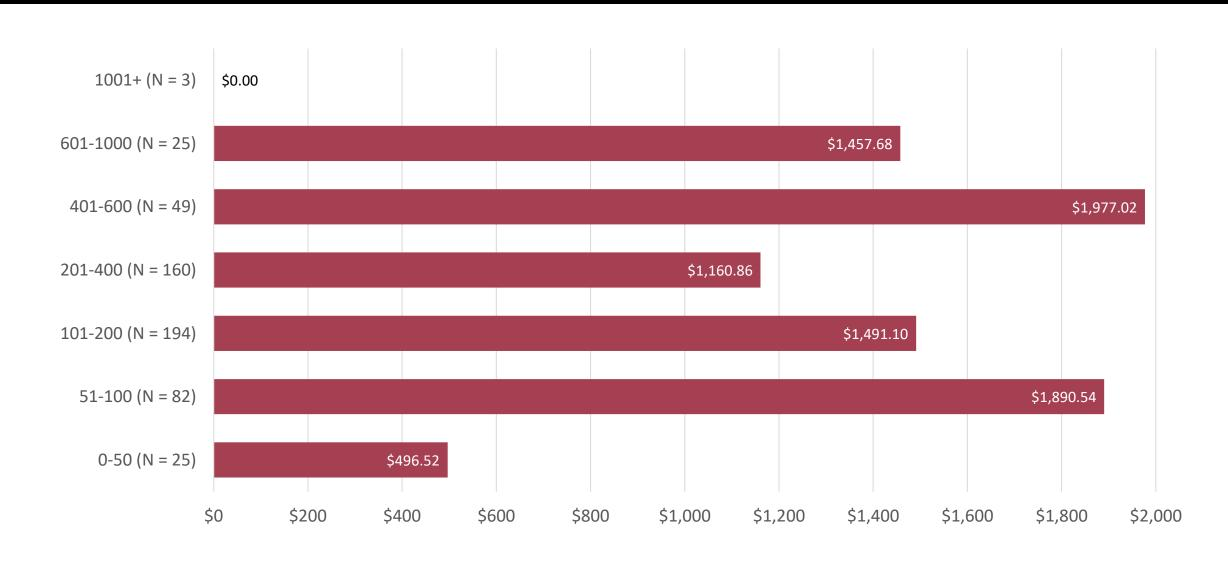
#### Allowance by Position

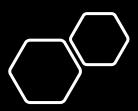


## SENIOR/SOLO PASTOR UTILITY ALLOWANCE BY REGION



#### SENIOR/SOLO PASTOR UTILITY ALLOWANCE BY CONGREGATION SIZE

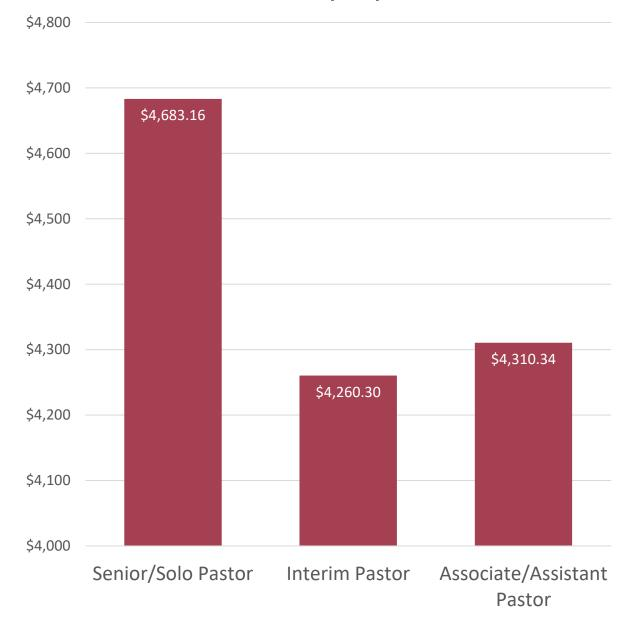




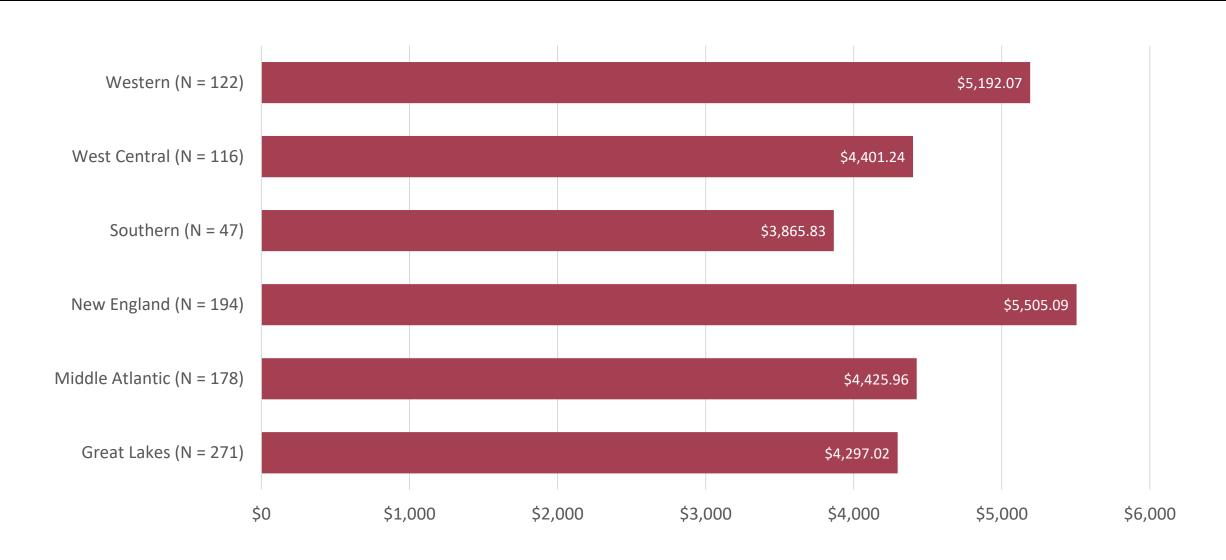
#### SOCIAL SECURITY

- Social Security was reported for 1,076 pastors, including:
  - 928 Senior/Solo Pastors
  - 77 Interim Pastors
  - 71 Associate/Assistant Pastors

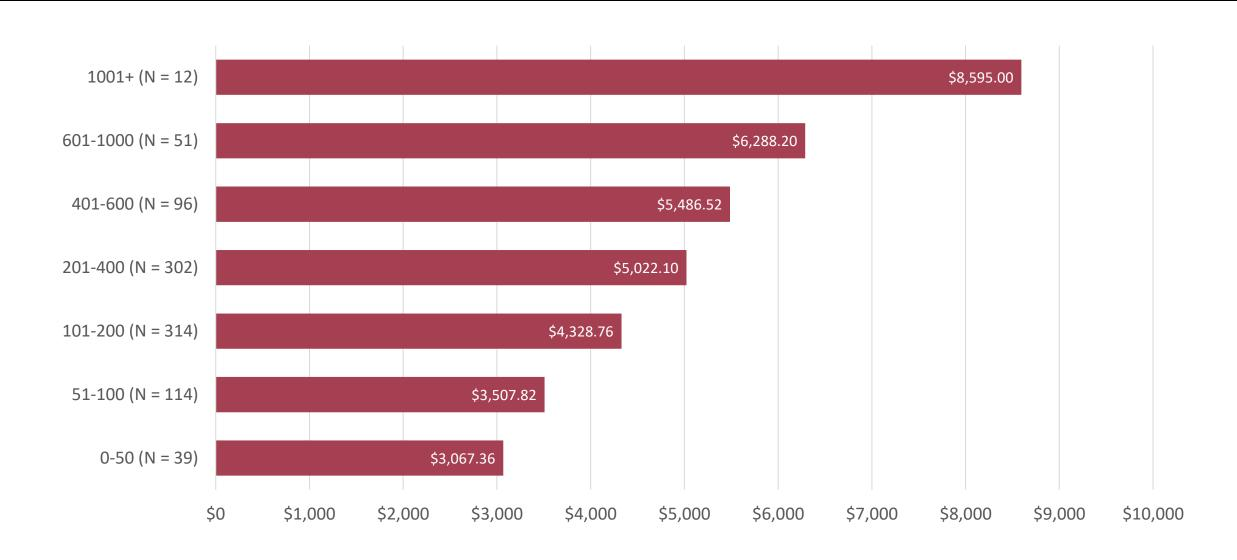
#### Social Security by Position



#### SENIOR/SOLO PASTOR SOCIAL SECURITY BY REGION



#### SENIOR/SOLO PASTOR SOCIAL SECURITY BY CONGREGATION SIZE

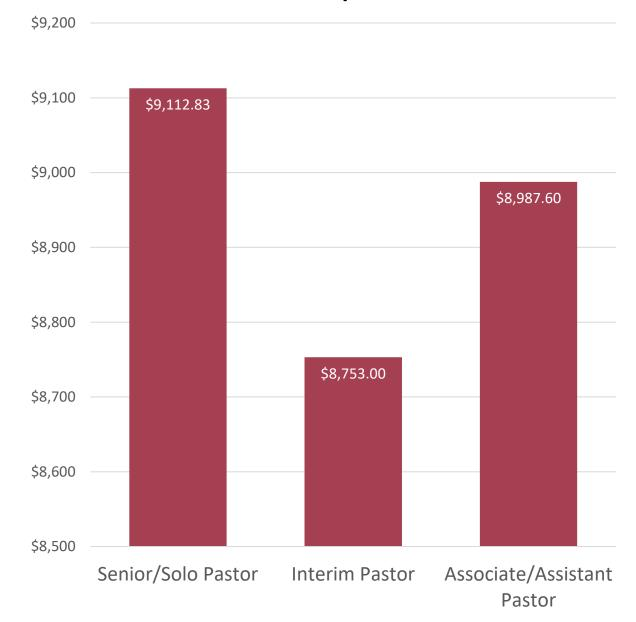




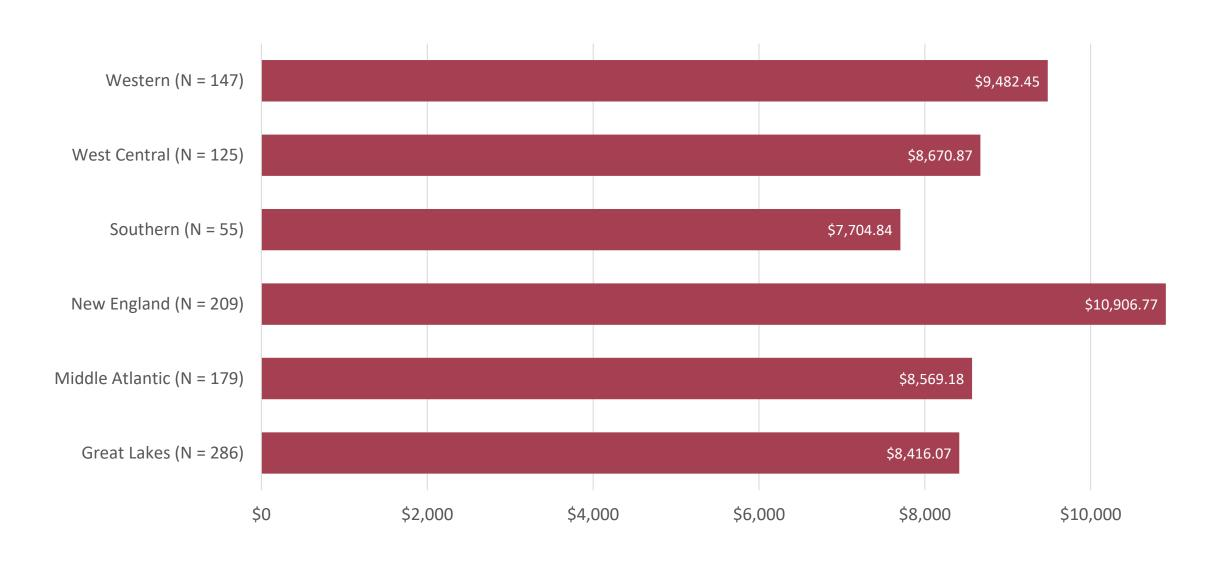
#### ANNUITIES

- Annuities were reported for 1,170 pastors, including:
  - 1,001 Senior/Solo Pastors
  - 83 Interim Pastors
  - 86 Associate/Assistant Pastors

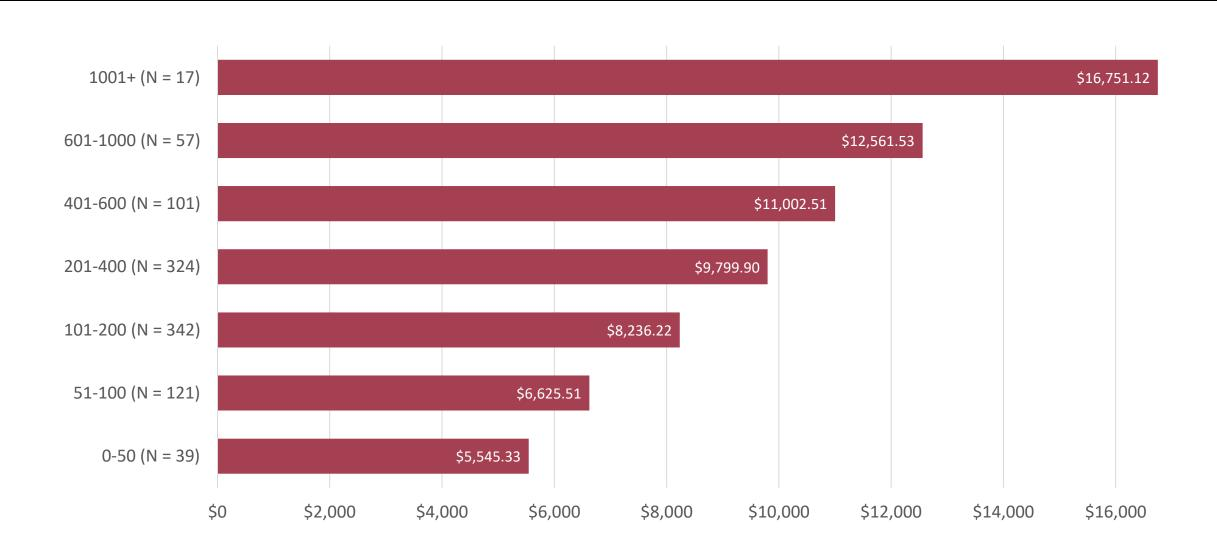
#### Annuities by Position

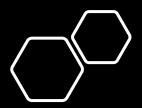


#### SENIOR/SOLO PASTOR ANNUITIES BY REGION



#### SENIOR/SOLO PASTOR ANNUITIES BY CONGREGATION SIZE

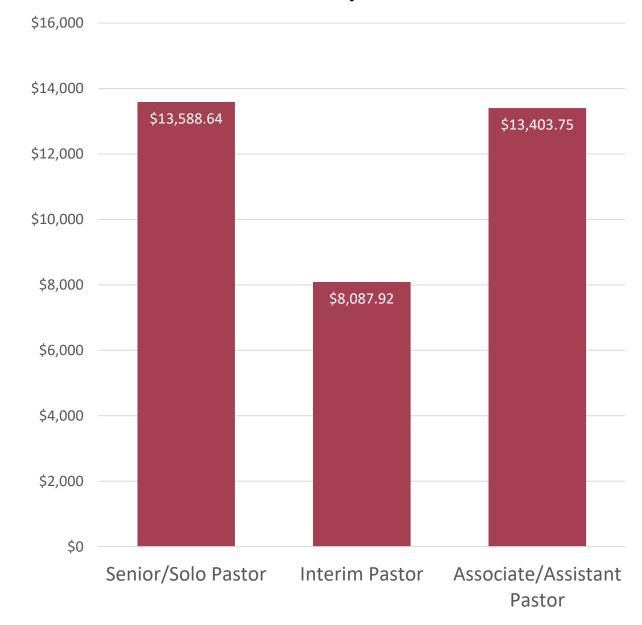




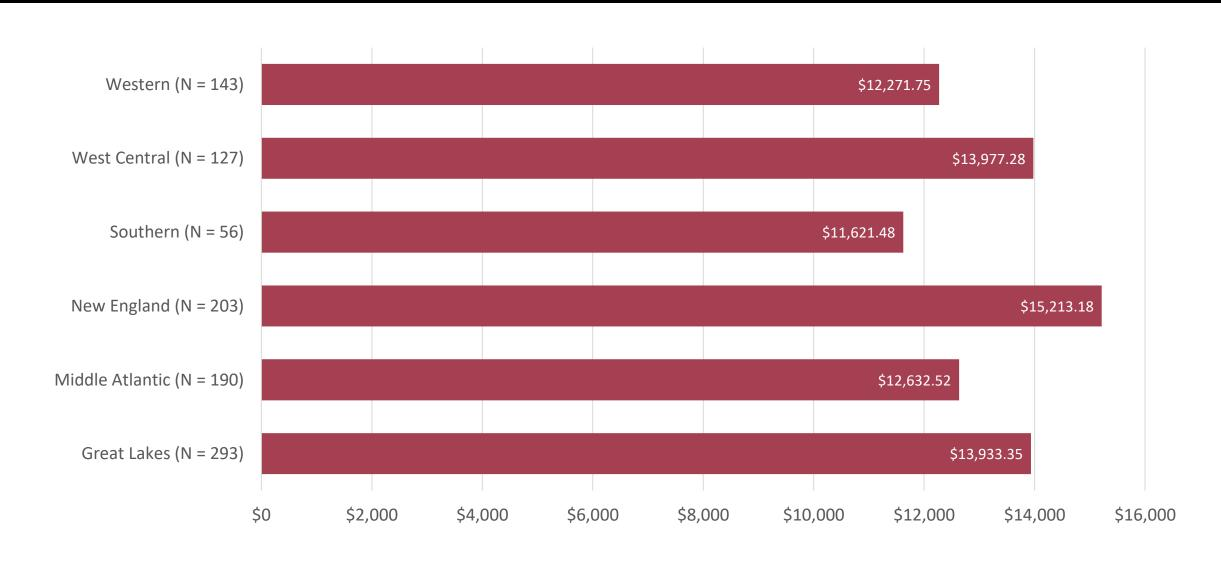
#### INSURANCE

- Insurance Payments were reported for 1,185 pastors, including:
  - 1,012 Senior/Solo Pastors
  - 84 Interim Pastors
  - 89 Associate/Assistant Pastors

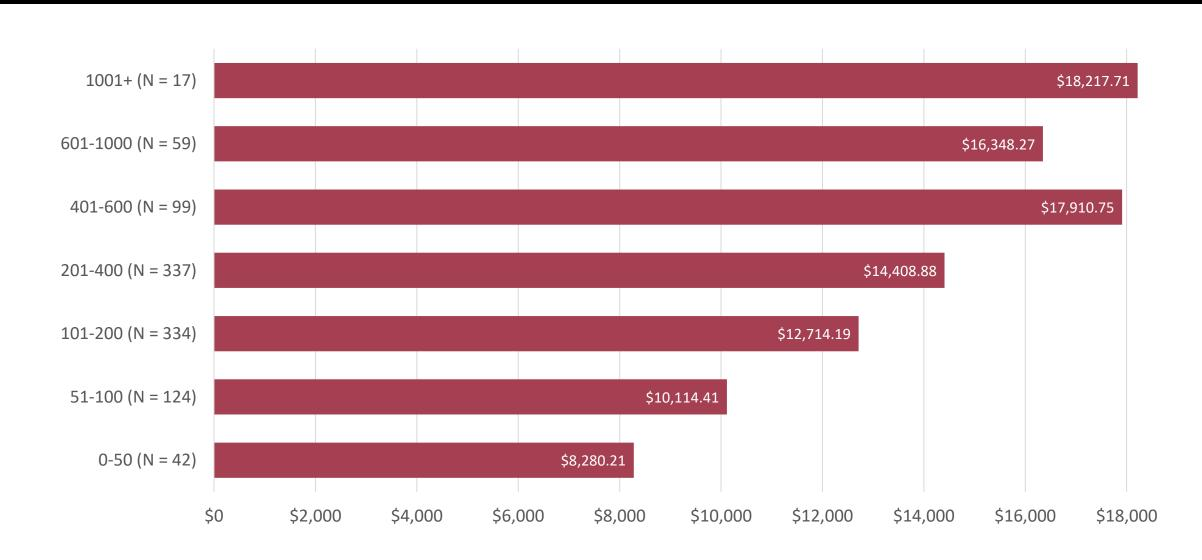
#### Insurance by Position



## SENIOR/SOLO PASTOR INSURANCE BY REGION



#### SENIOR/SOLO PASTOR INSURANCE BY CONGREGATION SIZE

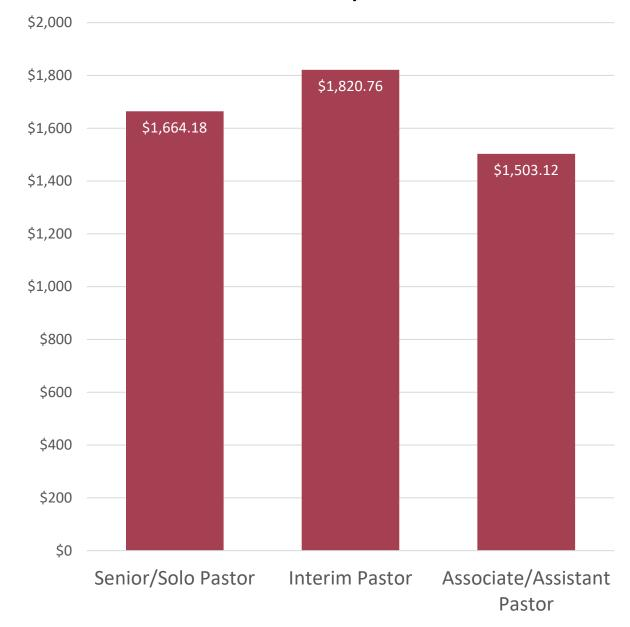




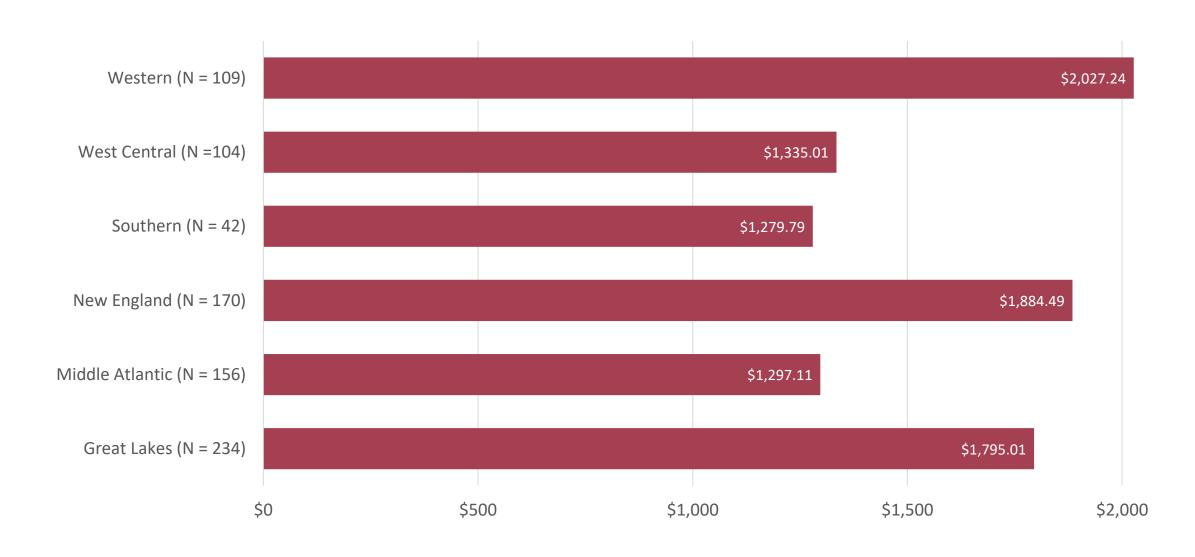
#### OTHER COSTS

- Other costs were reported for 940 pastors, including:
  - 815 Senior/Solo Pastors
  - 67 Interim Pastors
  - 58 Associate/Assistant Pastors

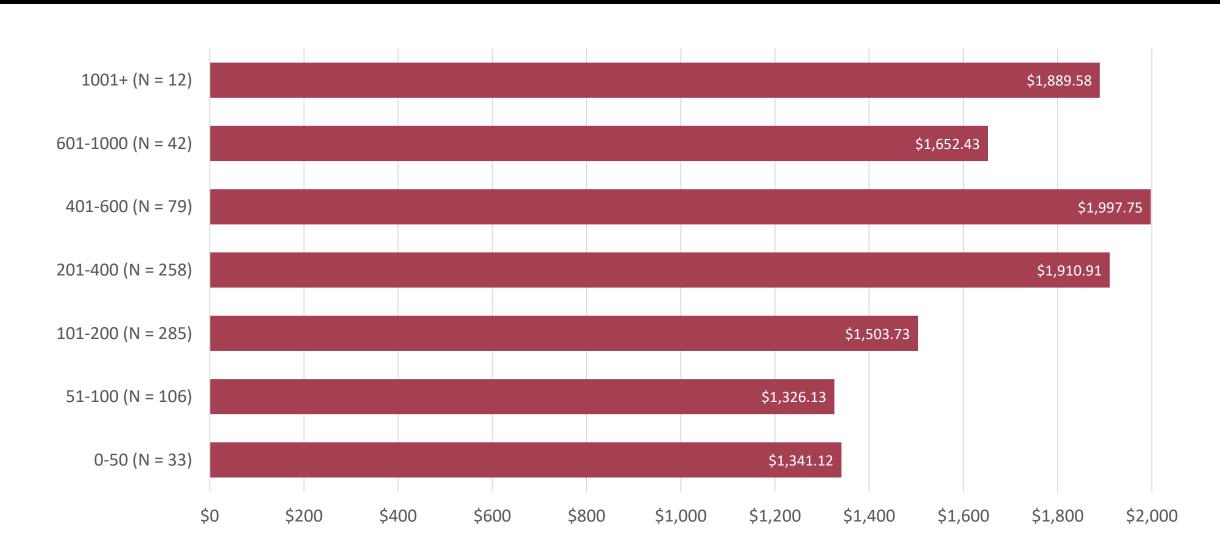
#### Other Costs by Position



## SENIOR/SOLO PASTOR OTHER COSTS BY REGION



#### SENIOR/SOLO PASTOR OTHER COSTS BY CONGREGATION SIZE

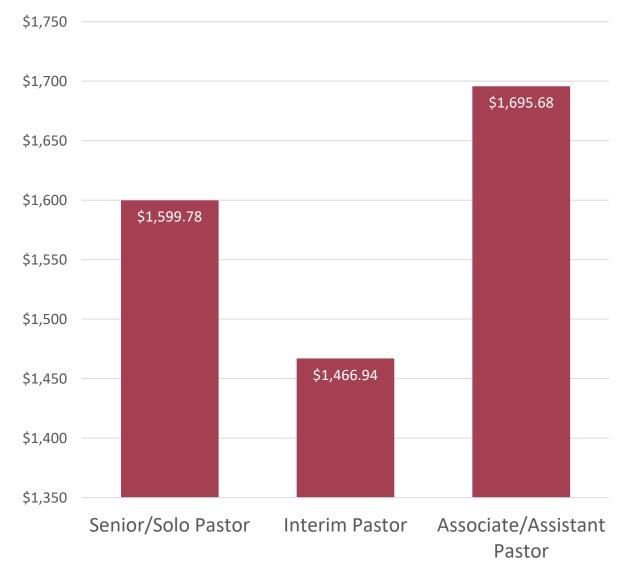




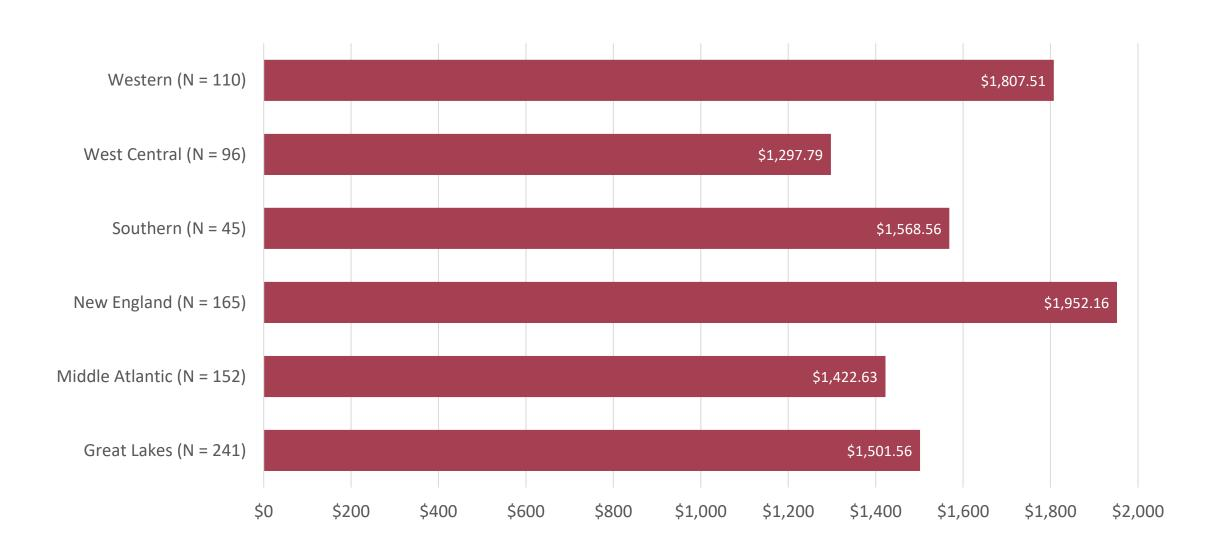
## BUSINESS EXPENSE ALLOWANCES

- Business expense allowances were reported for 930 pastors, including:
  - 809 Senior/Solo Pastors
  - 62 Interim Pastors
  - 59 Associate/Assistant Pastors

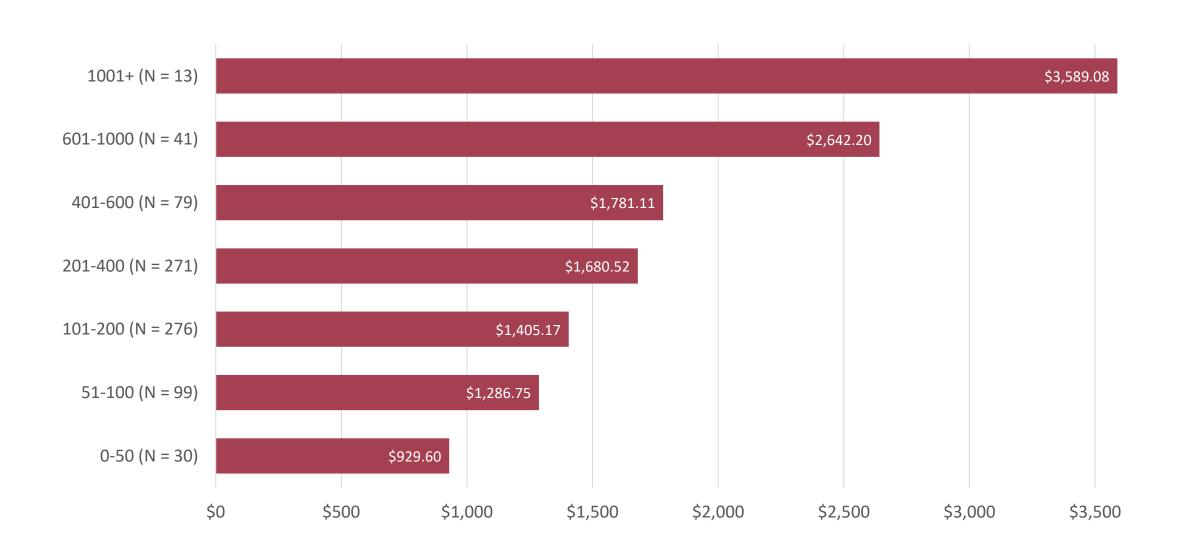
# Business Expense Allowances by Position



#### SENIOR/SOLO PASTOR BUSINESS ALLOWANCES BY REGION



#### SENIOR/SOLO PASTOR BUSINESS ALLOWANCES BY CONGREGATION SIZE



## SENIOR/SOLO PASTOR COSTS BY CATEGORY AND REGION

Region	Average Salary	Average Parsonage Rental Values	Average Rent Allowance	Average Utility Allowance	Average Social Security	Average Annuity	Average Insurance	Average Business Expenses	Average Other Costs
Western	\$47,042.48	\$10,623.14	\$28,292.46	\$1,550.06	\$5,192.07	\$9,482.45	\$12,271.75	\$1,807.51	\$2,027.24
West Central	\$43,290.83	\$7,579.54	\$15,147.22	\$1,300.25	\$4,401.24	\$8,670.87	\$13,977.28	\$1,297.79	\$1,335.01
Southern	\$46,256.75	\$4,766.00	\$22,368.49	\$520.16	\$3,865.83	\$7,704.84	\$11,621.48	\$1,568.56	\$1,279.79
New England	\$57,901.35	\$12,437.27	\$23,544.22	\$2,423.39	\$5,505.09	\$10,906.77	\$15,213.18	\$1,952.16	\$1,884.49
Middle Atlantic	\$45,036.70	\$8,240.89	\$18,212.79	\$1,371.68	\$4,425.96	\$8,569.18	\$12,632.52	\$1,422.63	\$1,297.11
Great Lakes	\$43,402.67	\$6,466.57	\$17,666.25	\$982.68	\$4,297.02	\$8,416.07	\$13,933.35	\$1,501.56	\$1,795.01

#### SENIOR/SOLO PASTOR COSTS BY CATEGORY AND CONGREGATION SIZE

Congregation Size	Average Salary	Average Parsonage Rental Values	Average Rent Allowance	Average Utility Allowance	Average Social Security	Average Annuity	Average Insurance	Average Business Expenses	Average Other Costs
0-50	\$31,766.60	\$5,956.04	\$13,468.08	\$496.52	\$3,067.36	\$5,545.33	\$8,280.21	\$929.60	\$1,341.12
51-100	\$40,015.21	\$4,913.83	\$16,072.49	\$1,890.54	\$3,507.82	\$6,625.51	\$10,114.41	\$1,286.75	\$1,326.13
101-200	\$41,404.42	\$7,595.24	\$20,127.80	\$1,491.10	\$4,328.76	\$8,236.22	\$12,714.19	\$1,405.17	\$1,503.73
201-400	\$50,755.78	\$9,209.31	\$21,671.01	\$1,160.86	\$5,022.10	\$9,799.90	\$14,408.88	\$1,680.52	\$1,910.91
401-600	\$56,606.55	\$13,185.79	\$19,810.02	\$1,977.02	\$5,486.52	\$11,002.51	\$17,910.75	\$1,781.11	\$1,997.75
601-1000	\$64,387.54	\$14,837.10	\$25,318.19	\$1,457.68	\$6,288.20	\$12,561.53	\$16,348.27	\$2,642.20	\$1,652.43
1001+	\$81,509.65	\$0.00	\$37,627.46	\$0.00	\$8,595.00	\$16,751.12	\$18,217.71	\$3,589.08	\$1,889.58

#### COSTS BY CATEGORY AND POSITION

Position	Average Salary	Average Parsonage Rental Values	Average Rent Allowance	Average Utility Allowance	Average Social Security	Average Annuity	Average Insurance	Average Business Expenses	Average Other Costs
Senior/Solo Pastor	\$47,244.15	\$8,601.48	\$20,376.79	\$1,441.94	\$4,683.16	\$9,112.83	\$13,588.64	\$1,599.78	\$1,664.18
Interim Pastor	\$45,275.62	\$5,531.51	\$17,598.52	\$355.53	\$4,260.30	\$8,753.00	\$8,087.92	\$1,466.94	\$1,820.76
Associate/ Assistant Pastor	\$46,236.95	\$7,305.56	\$20,168.30	\$1,138.77	\$4,310.34	\$8,987.60	\$13,403.75	\$1,695.68	\$1,503.12